ISEAL EP®

Panel Joint Sealant System

The Steel Network, Inc. F www.steelnetwork.com 1-888-474-4876

Product Description

ISEAL EP (Exterior Panel) is a compressed fit extruded silicone gasket system developed specifically for panel technology. iSEAL EP is for above grade exterior wall panel conditions to provide thermal protection, air & water infiltration protection, and is not susceptible to UV damage.

The system consists of extruded silicone gaskets that are adhered to the substrate/panels with silicone sealant. A proprietary iSEAL EP Exoskeletal 4-way splice is used at all four-way vertical-to-horizontal splices to ensure continuity of performance at splices.

Gasket Seals:

ASTM C1115, Type C silicone extrusion compound, gray or black



ISEAL EP shown at 4-WAY joint, one panel removed for clarity.

ISEAL EP Vertical Base

UL Performance Mockup Testing:

ASTM E330 (Preloading Wind Load)

ASTM E283 (Air Infiltration, Static Pressure)

ASTM E331 (Water Penetration, Static Pressure)

AAMA Standard 501.1 (Water Penetration, Dynamic Pressure)

AAMA Standard 501.4 (Interstory Horizontal Left & Right Movement)

AAMA Standard 501.4 (Interstory Horizontal In & out Movement)

AAMA Standard 501.7 (Interstory Vertical Up & Down Movement)

ASTM E330 (Structural Performance)

ASTM E331 (Water Penetration with Sealant Defect, Static Pressure)

Technical Data

Structural	ASTM E330 Pass at 60 PSF			
Air Leakage	ASTM E283 <0.04 CFM @ 6.24 PSF			
Water (Dynamic)	AAMA 501.1 Pass at 15 PSF			
Water (Static)	ASTM E331 Pass at 15 PSF			
Seismic and Interstory Drift	AAMA 501.4 No damage at 1% of story height, No damage at +/- ¾" vertical displacement			

Working Time Minutes 20-30 VOC Content¹ g/L 28 As Cured-After 21 Days at 25°C (77°F) and 50% RH ASTM D 2240 Durometer Hardness, Shore A Points 35 ASTM C 794 Hardness, Shore A Peel Strength Ib/in (kg/cm) 32 (5.7) ASTM C 1135 Tension Adhesion Strength At 25% Extension psi (MPa) 45 (0.310 At 50% Extension psi (MPa) 60 (0.414 ASTM C 719 Joint Movement Capability Percent ±50 ASTM C 1248 Staining (Granite, Marble, Limestone, Brick, and Concrete) As Cured-After 21 Days at 25°C (77°F) and 50% RH followed by 10,000 hours in a QUV weatherometer, ASTM G 53 ASTM C 1135 Tensile Adhesion Strength At 25% Extension psi (MPa) 35 (0.241)	Performance and Physical Properties								
ASTM C 679 Tack-Free Time, 50% RH Hours 3 Curing Time at 25°C (77°F) and 50% RH Days 7-14 ASTM C 639 Flow, Sag or Slump Inches (mm) 0.1 (2.54 Working Time Minutes 20-30 VOC Content¹ g/L 28 AS Cured-After 21 Days at 25°C (77°F) and 50% RH ASTM C 794 Hardness, Shore A Peel Strength Ib/in (kg/cm) 32 (5.7) ASTM C 1135 Tension Adhesion Strength ASTM C 719 Joint Movement Capability Percent ±50 ASTM C 1248 Staining (Granite, Marble, Limestone, Brick, and Concrete) AS Cured-After 21 Days at 25°C (77°F) and 50% RH followed by 10,000 hours in a QUV weatherometer, ASTM G 53 ASTM C 1135 Tensile Adhesion Strength psi (MPa) 35 (0.241	D	ow Corning 795 Silicone Building	Sealant						
ASTM C 679 Tack-Free Time, 50% RH Curing Time at 25°C (77°F) and 50% RH Full Adhesion Days 14-21 ASTM C 639 Flow, Sag or Slump Working Time Winutes VOC Content¹ Minutes ASTM D 2240 Durometer Hardness, Shore A ASTM C 794 Hardness, Shore A ASTM C 1135 Tension Adhesion Strength ASTM C 719 ASTM C 1248 ASTM C 719 ASTM C 719 ASTM C 724 ASTM C 724 ASTM C 725 ASTM C 726 ASTM C 736 ASTM C 737 ASTM C 737 ASTM C 738 ASTM C 748 ASTM C 758 ASTM C 759 ASTM C 759 ASTM C 759 ASTM C 1135 Tension Adhesion Strength ASTM C 1135 ASTM C 759 ASTM C 1248 Tension Adhesion Strength ASTM C 1248 ASTM C 1248 ASTM C 1248 Cured-After 21 Days at 25°C (77°F) and 50% RH followed by 10,000 hours in a QUV weatherometer, ASTM G 53 ASTM C 1135 Tensile Adhesion Strength At 25% Extension Psi (MPa) AS (0.241	Test	Property	Unit	Result					
Curing Time at 25°C (77°F) and 50% RH Full Adhesion Days 14-21 ASTM C 639 Flow, Sag or Slump VOC Content¹ ASTM D 2240 Durometer Hardness, Shore A ASTM C 794 Hardness, Shore A ASTM C 1135 Tension Adhesion Strength ASTM C 719 ASTM C 1248 Staining (Granite, Marble, Limestone, Brick, and Concrete) AS Cured-After 21 Days at 25°C (77°F) and 50% RH followed by 10,000 hours in a QUV weatherometer, ASTM G 53 ASTM C 1135 Tensile Adhesion Strength At 25% Extension psi (MPa) 35 (0.241	As Supplied								
ASTM C 794 Hardness, Shore A ASTM C 1135 ASTM C 719 ASTM C 1248 ASTM C 1135 ASTM C 1248 ASCURED-AFTER 2 DAYS AT 25°C (77°F) and 50°C (77°F) and 50	ASTM C 679	Tack-Free Time, 50% RH	Hours	3					
ASTM C 639 Flow, Sag or Slump Working Time Winutes VOC Content¹ g/L ASCURED-After 21 Days at 25°C (77°F) and 50% RH ASTM D 2240 Durometer Hardness, Shore A Points ASTM C 794 Hardness, Shore A Peel Strength Ib/in (kg/cm) ASTM C 1135 Tension Adhesion Strength At 25% Extension At 50% Extension Psi (MPa) ASTM C 719 Joint Movement Capability Percent ASTM C 1248 Staining (Granite, Marble, Limestone, Brick, and Concrete) AS Cured-After 21 Days at 25°C (77°F) and 50% RH followed by 10,000 hours in a QUV weatherometer, ASTM G 53 ASTM C 1135 Tensile Adhesion Strength At 25% Extension Psi (MPa) 35 (0.241									
Working Time Minutes 20-30 VOC Content¹ g/L 28 As Cured-After 21 Days at 25°C (77°F) and 50% RH ASTM D 2240 Durometer Hardness, Shore A Points 35 ASTM C 794 Hardness, Shore A Peel Strength Ib/in (kg/cm) 32 (5.7) ASTM C 1135 Tension Adhesion Strength At 25% Extension psi (MPa) 45 (0.310 At 50% Extension psi (MPa) 60 (0.414 ASTM C 719 Joint Movement Capability Percent ±50 ASTM C 1248 Staining (Granite, Marble, Limestone, Brick, and Concrete) As Cured-After 21 Days at 25°C (77°F) and 50% RH followed by 10,000 hours in a QUV weatherometer, ASTM G 53 ASTM C 1135 Tensile Adhesion Strength At 25% Extension psi (MPa) 35 (0.241)		Full Adhesion	Days	14-21					
As Cured-After 21 Days at 25°C (77°F) and 50% RH ASTM D 2240 Durometer Hardness, Shore A Points 35 ASTM C 794 Hardness, Shore A Peel Strength Ib/in (kg/cm) 32 (5.7) ASTM C 1135 Tension Adhesion Strength psi (MPa) 45 (0.310 At 25% Extension psi (MPa) 60 (0.414 ASTM C 719 Joint Movement Capability Percent ±50 ASTM C 1248 Staining (Granite, Marble, Limestone, Brick, and Concrete) As Cured-After 21 Days at 25°C (77°F) and 50% RH followed by 10,000 hours in a QUV weatherometer, ASTM G 53 ASTM C 1135 Tensile Adhesion Strength At 25% Extension psi (MPa) 35 (0.241	ASTM C 639	Flow, Sag or Slump	Inches (mm)	0.1 (2.54)					
As Cured-After 21 Days at 25°C (77°F) and 50% RH ASTM D 2240 Durometer Hardness, Shore A Points 35 ASTM C 794 Hardness, Shore A Peel Strength Ib/in (kg/cm) 32 (5.7) ASTM C 1135 Tension Adhesion Strength At 25% Extension psi (MPa) 45 (0.310 At 50% Extension psi (MPa) 60 (0.414 ASTM C 719 Joint Movement Capability Percent ±50 ASTM C 1248 Staining (Granite, Marble, Limestone, Brick, and Concrete) As Cured-After 21 Days at 25°C (77°F) and 50% RH followed by 10,000 hours in a QUV weatherometer, ASTM G 53 ASTM C 1135 Tensile Adhesion Strength At 25% Extension psi (MPa) 35 (0.241)		Minutes	20-30						
ASTM D 2240 Durometer Hardness, Shore A Points 35 ASTM C 794 Hardness, Shore A Peel Strength Ib/in (kg/cm) 32 (5.7) ASTM C 1135 Tension Adhesion Strength psi (MPa) 45 (0.310 At 25% Extension psi (MPa) 60 (0.414 ASTM C 719 Joint Movement Capability Percent ±50 ASTM C 1248 Staining (Granite, Marble, Limestone, Brick, and Concrete) None AS Cured-After 21 Days at 25°C (77°F) and 50% RH followed by 10,000 hours in a QUV weatherometer, ASTM G 53 ASTM C 1135 Tensile Adhesion Strength psi (MPa) 35 (0.241)	VOC Content ¹		g/L	28					
ASTM C 794 Hardness, Shore A Peel Strength Ib/in (kg/cm) 32 (5.7) ASTM C 1135 Tension Adhesion Strength At 25% Extension At 50% Extension At 50% Extension ASTM C 719 Joint Movement Capability Percent 450 ASTM C 1248 Staining (Granite, Marble, Limestone, Brick, and Concrete) AS Cured-After 21 Days at 25°C (77°F) and 50% RH followed by 10,000 hours in a QUV weatherometer, ASTM G 53 ASTM C 1135 Tensile Adhesion Strength At 25% Extension psi (MPa) 35 (0.241	As Cured-After 21 Days at 25°C (77°F) and 50% RH								
Hardness, Shore A ASTM C 1135 Tension Adhesion Strength At 25% Extension At 50% Extension At 50% Extension ASTM C 719 Joint Movement Capability ASTM C 1248 Staining (Granite, Marble, Limestone, Brick, and Concrete) AS Cured-After 21 Days at 25°C (77°F) and 50% RH followed by 10,000 hours in a QUV weatherometer, ASTM G 53 ASTM C 1135 Tensile Adhesion Strength At 25% Extension Ib/in (kg/cm) 32 (5.7) 32 (5.7) AST (MPa) 45 (0.310 Percent ±50 None None 35 (77°F) and 50% RH followed by 10,000 hours in a QUV weatherometer, ASTM G 53 ASTM C 1135 Tensile Adhesion Strength At 25% Extension psi (MPa) 35 (0.241)	ASTM D 2240	Durometer Hardness, Shore A	Points	35					
At 25% Extension psi (MPa) 45 (0.310 At 50% Extension psi (MPa) 60 (0.414 ASTM C 719 Joint Movement Capability Percent ±50 ASTM C 1248 Staining (Granite, Marble, Limestone, Brick, and Concrete) None As Cured-After 21 Days at 25°C (77°F) and 50% RH followed by 10,000 hours in a QUV weatherometer, ASTM G 53 ASTM C 1135 Tensile Adhesion Strength psi (MPa) 35 (0.241)		Peel Strength	lb/in (kg/cm)	32 (5.7)					
At 50% Extension psi (MPa) 60 (0.414 ASTM C 719 Joint Movement Capability Percent ±50 ASTM C 1248 Staining (Granite, Marble, Limestone, Brick, and Concrete) None As Cured-After 21 Days at 25°C (77°F) and 50% RH followed by 10,000 hours in a QUV weatherometer, ASTM G 53 ASTM C 1135 Tensile Adhesion Strength Psi (MPa) 35 (0.241)	ASTM C 1135	Tension Adhesion Strength							
ASTM C 719 Joint Movement Capability Percent ±50 Staining (Granite, Marble, Limestone, Brick, and Concrete) As Cured-After 21 Days at 25°C (77°F) and 50% RH followed by 10,000 hours in a QUV weatherometer, ASTM G 53 ASTM C 1135 Tensile Adhesion Strength At 25% Extension psi (MPa) 35 (0.241)		At 25% Extension	psi (MPa)	45 (0.310)					
ASTM C 1248 Staining (Granite, Marble, Limestone, Brick, and Concrete) As Cured-After 21 Days at 25°C (77°F) and 50% RH followed by 10,000 hours in a QUV weatherometer, ASTM G 53 ASTM C 1135 Tensile Adhesion Strength At 25% Extension psi (MPa) 35 (0.241)		At 50% Extension	psi (MPa)	60 (0.414)					
ASTIM C 1248 Limestone, Brick, and Concrete) As Cured-After 21 Days at 25°C (77°F) and 50% RH followed by 10,000 hours in a QUV weatherometer, ASTM G 53 ASTM C 1135 Tensile Adhesion Strength At 25% Extension psi (MPa) 35 (0.241)	ASTM C 719	Joint Movement Capability Percent		±50					
by 10,000 hours in a QUV weatherometer, ASTM G 53 ASTM C 1135 Tensile Adhesion Strength At 25% Extension psi (MPa) 35 (0.241	ASTM C 1248								
At 25% Extension psi (MPa) 35 (0.241									
	ASTM C 1135	Tensile Adhesion Strength							
At 50% Extension psi (MPa) 50 (0.345		At 25% Extension	psi (MPa)	35 (0.241)					
		At 50% Extension	psi (MPa)	50 (0.345)					

¹Based on South Coast Air Quality Management District of California. Maximum VOC is listed both inclusive and exclusive of water and exempt compounds. For a VOC data sheet for a specific sealant color, please send your request to product.inquiry@dowcorning.com

ISEAL EP Gasket Parts								
	Item	Dimen	sions	Nominal Joint Width	Tolerance			
iSEAL EP / Horizontal Seal / Base	IHB	3 3/16"	1 3/4"	1-1/4"	+/- 3/16"			
iSEAL EP / Horizontal Seal / Splice	IHS	1/16"	1 7/8"	1-1/4"	+/- 3/16"			
iSEAL EP / Vertical Seal / Base	IVB	1 1/2"	1 9/16"	1"	+/- 3/16"			
iSEAL EP / Vertical Weather Seal	IVW	1 1/4"	1 1/2"	1"	+/- 3/16"			
iSEAL EP / Vertical Weather Seal Ext.	IVE	1/8"	2"	N/A	N/A			

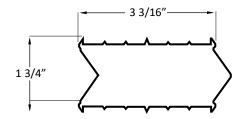
Note: Standard colors are grey or black

^{**} For more information regarding performance of iSeal review the complete UL Performance Mock-Up test report on our website: https://steelnetwork.com/iseal-ep

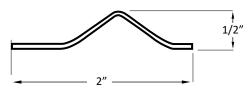
Gasket Geometry

Note: All dimensions show gaskets in non-compressed condition

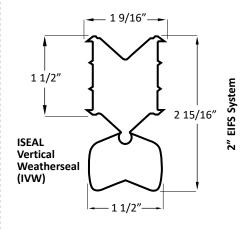
ISEAL Horizontal Base (IHB):



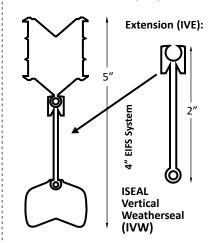
ISEAL Horizontal Splice (IHS):



ISEAL Vertical Base (IVB):



ISEAL Vertical Base (IVB):

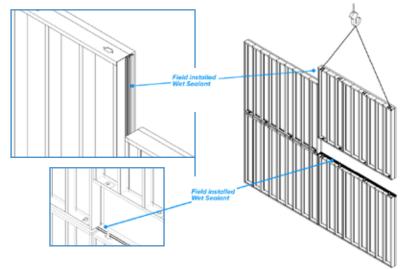


Installation:

Over 90% of the iSEAL EP system is shop installed. The horizontal and vertical seals are shop installed. 3-way and 4-way joints are installed in the field as panels are set. All joints to be installed by qualified technicians.

The horizontal joint at the panel below and the vertical joint at the panel edge are filled with sealant to the top of the depth gage. The panel is then set using the patented Torpedo alignment system to ensure accurate alignment of the ISEAL EP system with adjacent panels. Finally, the Exoskeletal Seal splice is installed at 3-way and 4-way splices.

** For more information regarding installation and performance of iSeal, review the installation guide and the complete UL Performance Mock-Up test report on our website: https://steelnetwork.com/iseal-ep



Limitations

iSeal and its complimentary installation products should not be used:

- When surface temperatures exceed 50°C (122°F) during installation.
- On surfaces that are below grade or continuously immersed in water.
- On building materials that bleed oils, plasticizers or solvents that may affect adhesion.
- On frost laden or wet surfaces.
- In totally confined joints (the sealant requires atmospheric moisture for cure).
- If the sealant is intended to be painted (paints do not typically adhere to most silicone sealants).
- To surfaces in direct contact with food or other food-grade applications.

^{**} The Steel Network, Inc. (TSN) is the exclusive distributor for iSeal EP, by PeerEngine, LLC. For more warranty information, see PeerEngine's iSeal EP Limited Warranty.