StiffClip® HE

Header Connector

The Steel Network, Inc.

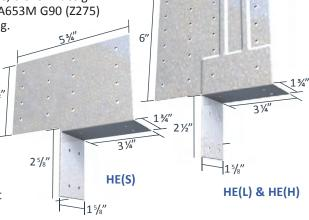
www.steelnetwork.com 1-888-474-4876



Material Composition

HE(L): ASTM A1003/A1003M Structural Grade 50 (340) Type H, ST50H (ST340H): 50ksi (340MPa) minimum yield strength, 65ksi (450MPa) minimum tensile strength, 43mil minimum thickness (18 gauge, 0.0451" design thickness) with ASTM A653/A653M G90 (Z275) hot dipped galvanized coating.

HE(H) & HE(S): ASTM
A1003/A1003M Structural
Grade 50 (340) Type H,
ST50H (ST340H): 50ksi 3½"
(340MPa) minimum yield
strength, 65ksi (450MPa)
minimum tensile strength, 68mil minimum thickness
(14 gauge, 0.0713" design
thickness) with ASTM
A653/A653M G90 (Z275) hot
dipped galvanized coating.





StiffClip HE Allowable Loads: Screw Fasteners

	StiffClip® HE Recommended Allowable Load for a Single Clip (lbs): F3												
Stud		HE(L)					HE(H)						
Thickness Mils (ga)	Yield Strength (ksi)		w/12 #10 screws	w/16 #10 screws	w/20 #10 screws	w/24 #10 screws	w/28 #10 screws	w/8 #10 screws	w/12 #10 screws	w/16 #10 screws	w/20 #10 screws	w/24 #10 screws	w/28 #10 screws
33 (20)	33	536	708	873	1,090	1,239	1,340	536	708	873	1,090	1,239	1,340
33 (20)	50	774	1,021	1,259	1,573	1,787	1,933	774	1,021	1,259	1,573	1,787	1,933
43 (18)	33	797	1,052	1,297	1,620	1,841	1,991	797	1,052	1,297	1,620	1,841	1,991
43 (18)	50	1,151	1,520	1,873	2,340	2,659	2,876	1,151	1,520	1,873	2,340	2,659	2,876
54 (16)	33	1,121	1,480	1,824	2,279	2,590	2,801	1,121	1,480	1,824	2,279	2,590	2,801
54 (16)	50	1,518	2,004	2,470	3,066	3,066	3,066	1,618	2,136	2,633	3,289	3,738	4,042
68 (14)	50	1,518	2,004	2,470	3,066	3,066	3,066	2,012	2,656	3,274	4,090	4,648	5,026
97 (12)	50	1,518	2,004	2,470	3,066	3,066	3,066	2,012	2,656	3,274	4,090	4,648	5,026
Max Allowable Clip Load 3,066				5,545									

StiffClip® HE Recommended Allowable Load for a Single Clip (lbs):						
St	ud	HE(S)				
Thickness Mils (ga)	Yield Strength (ksi)	w/8 #10 screws	w/12 #10 screws	w/16 #10 screws		
33 (20)	33	382	501	611		
33 (20)	50	551	722	880		
43 (18)	33	568	744	907		
43 (18)	50	821	1,075	1,311		
54 (16)	33	799	1,047	1,276		
54 (16)	50	1,153	1,511	1,842		
68 (14)	50	1,434	1,879	2,291		
97 (12)	50	1,434	1,434 1,879			
Max Allowa	ble Clip Load	2,968				

StiffClip® HE Recommended Allowable Load for a Single Clip (lbs): F2							
	HE(L)		HE(H) & HE(S)				
w/4 #10 screws			w/4 #10 screws	w/6 #10 screws	w/8 #10 screws		
199	299	399	199	299	399		
287	287 431 296 444 428 627 417 625 564 627		287	431	575		
296			296	444	592		
428			428	641	855		
417			417	625	833		
564			601	902	1,088		
564 627		627	747	1,088	1,088		
564 627		627	747	1,088	1,088		
	627		1,088				

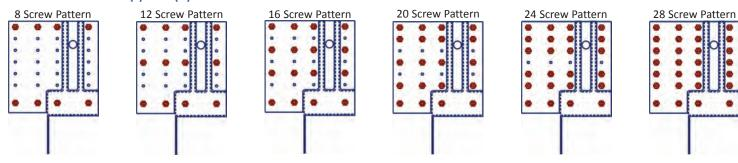
Notes:

- Torsional effects are considered on screw group for F2 & F3 allowable loads. It is assumed that half of the torsional moment is taken by the connection on one side and half is taken by the connection on the other side of the clip.
- Attachment to stud is made with screws symmetrically placed. All guide holes may not require fasteners. Fastener amount determined by designer.
- Allowable loads have not been increased for wind, seismic, or other factors.
- The minimum combination of steel thickness and yield strength must be used when determining the maximum design load.
- Design loads listed consider both loads on the clip and the #10 screws as they are fastened to the steel beam and column or jamb and header members.
- * Refer to screw patterns on the following page.

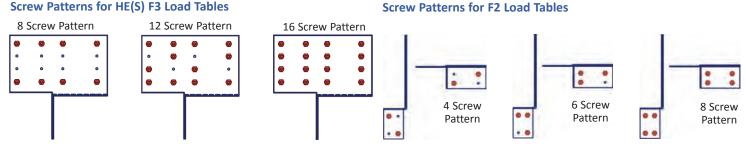
Load Direction



Screw Patterns for HE(L) & HE(H) F3 Load Tables



Screw Patterns for HE(S) F3 Load Tables



Allowable Loads: Welded Connection

The trade Leader Weided Connection						
StiffClip® HE Recommended Allowable Load for a Single Clip (lbs): F3						
St	ud	HE(H)				
Thickness Mils (ga)	Yield Strength (ksi)	Weld used to Header and Post Combined				
54 (16) and thicker	50	4,177				

Notes:

- The standard StiffClip HE(H) clip does not include all four large holes in the web of the clip. Special orders for these clips can be made by request.
- Allowable F3 welded values do not apply for the 43mil (18ga) StiffClip HE(L)
- StiffClip HE(H) allowable F3 welded values are applicable to clips with welds around the perimeter of the single ½" diameter hole, three ½" diameter holes, and alongeach side of the clip. Weld size is not to exceed double the material thickness of the header or jamb, or 1/8". Care should be taken to not burn through the material

Nomenclature

StiffClip HE is available in two thicknesses. The StiffClip HE(L) is 43mil (18ga), and the StiffClip HE(H) & HE(S) are both 68mil (14ga).

* Clips are packaged as pairs. Four StiffClip HE clips are used at each opening: two left-hand and two right-hand clips attach the complete header to the jamb.

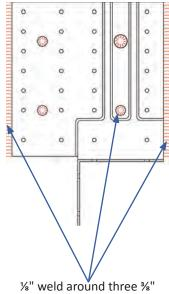


HE(S)



HE(L) & HE(H)

Weld Diagram



diameter holes, one 1/2" diameter hole, with 1/4" welds along each side.



StiffClip HE Series Blast and Seismic Design Data www.steelnetwork.com

^{**} For more information or to review a copy of this report, please visit our website at http://www.steelnetwork.com/Site/TechnicalData